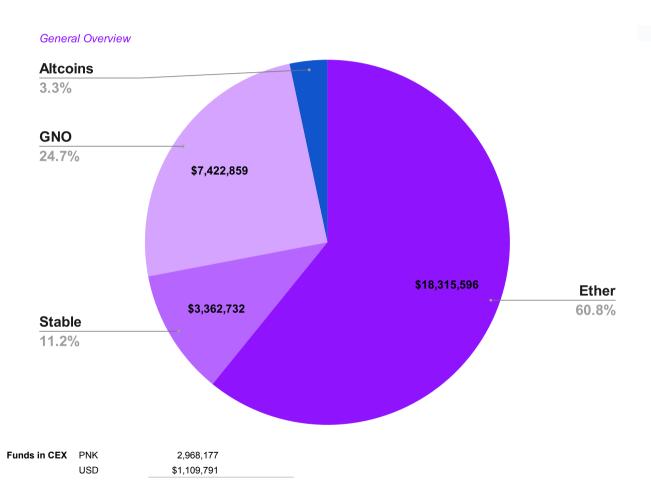
KLEROS	Treasury Report - March , 2024		Total (Tre	Total (Treasury+PNK)			
Capital	Non Working Capital	\$1,762,525	6%	PNK	PNK holdings	\$451,732	15%
\$30,105,622	Working Capital	\$28,343,097	94%	\$3,004,132	PNK on LPs	\$2,552,400	85%
Month variation -6.3%	Total	\$30,105,622	100%	Monthly variation -32%	Total	\$3,004,132	100%

Runway

9.2 Years

Without taking into account PNK holdings.

1. Portfolio Summary



		PNK	Amount	Value	Allocation
PNK Price	Eth Price				PNK
\$0.028	\$3,274	PNK holdings	15,889,286	\$451,732	15.04%
PNK variation	Ether Variation	PNK-ETH liquidity	89,778,400	\$2,552,400	84.96%
-36.82%	-4.19%	TOTAL	105,667,686	\$3,004,132	100%

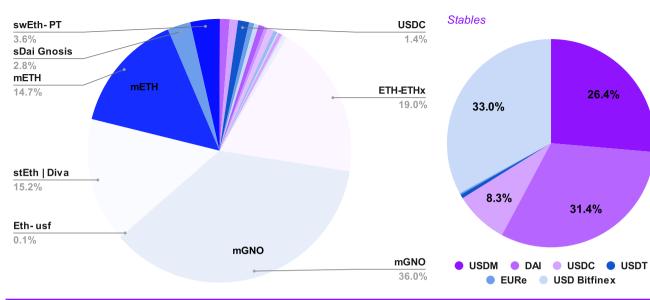
		Non	Working Capita
EQB		\$12,500	0.04%
DAI		\$240,082	0.80%
COW		\$213,288	0.71%
USDC		\$280,118	0.93%
ETH		\$131,000	0.44%
SD		\$116,179	0.39%
ePendle		\$154,565	0.51%
LDO		\$83,033	0.28%
PENDLE		\$168,740	0.56%
EURe		\$8,213	0.03%
CRV		\$83,239	0.28%
BAL		\$31,817	0.11%
xDai		\$89,000	0.30%
USDT		\$20,634	0.07%
OP		\$10,476	0.03%
CVX		\$4,349	0.01%
AURA		\$6,292	0.02%
API 3		\$89,000	0.30%
OTHERS		\$20,000	0.07%
Working Capita	a/	Reward tokens are	e incude in total position
ETH-ETHx Convex		\$3,909,468	12.99%
mGNO		\$7,422,859	24.66%
Eth- usf		\$21,913	0.07%
stEth Diva Enzym		\$3,136,361	10.42%
mETH		\$3,034,822	10.08%
sDai Gnosis		\$583,817	1.94%
swEth- PT swEth		\$737,788	2.45%
ETHx Magpie Penc		\$1,774,550	5.89%
PT rstEth Pendle		\$768,015	2.55%
YTs Pendle Aggreg		\$32,000	0.11%
ETH (PNK Liquidity		\$2,560,104	8.50%
Eigen Layer swET		\$1,448,764	4.81%
Curve sDai - USDI_		\$1,031,077	3.42%
PT weEth Pendle		\$771,768	2.56%
USD Bitfinex	\$	1,109,791	3.69%
	_		

Value

Allocation

Asset

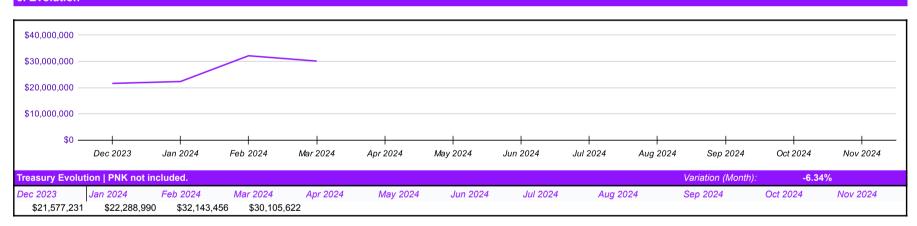
2. Treasury Allocation | PNK not included

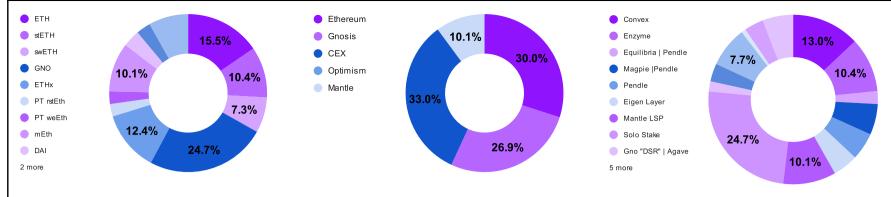


Asset Type	Value	Allocation
Ether	\$18,315,596	61%
Stable	\$3,362,732	11%
GNO	\$7,422,859	25%
Altcoins	\$1,004,435	3%
TOTAL	\$30,105,622	100%

Stables	Value	Allocation
USDM	\$886,726	26%
DAI	\$1,057,250	31%
USDC	\$280,118	8%
USDT	\$20,634	1%
EURe	\$8,213	0%
USD Bitfinex	\$ 1,109,791	33%
TOTAL	\$3,362,732	100%

3. Evolution





Exposure

	per asset
ETH	15%
stETH	10%
swETH	7%
GNO	25%
ETHx	12%
PT rstEth	3%
PT weEth	3%
mEth	10%
DAI	3.51%
USDM	3%
Others	8%
Total	100%

Exposure

	per chain
Ethereum	30%
Gnosis	27%
Arbitrum	
CEX	33%
Optimism	0.03%
Mantle	10.08%

Exposure

	per protoco
Convex	13%
Enzyme	10%
Equilibria Pendle	2%
Magpie Pendle	6%
Pendle	5%
Eigen Layer	5%
Mantle LSP	10%
Solo Stake	24.7%
Gno "DSR" Agav	1.9%
Curve	3.42%
Uniswap	7.73%
Swapr	0.85%
•	

Farming Details

r arriving Details				
Position		Market APY ır Estimated APY		
ETHx/Weth Conve	ex *	10.0%	6%	
mGNO		10.0%	10.0%	
stEth Diva Enzyr	me	3.4%	9.0%	
mEth		7.2%	21%	
sDai Gnosis		17.0%	18.0%	
swEth Equilibria		14.74%	21%	
Curve sDai - USI	OM	16.00%	11.0%	
swETH Eigen La		3.30%	30%	
PTs Pendle		28%	31.40%	
ETHx Magpie		16.00%	15.00%	

Note: APYs reported were extracted from DefiLllama or first sources (protocols)

Estimated AOYs include airdrops estimations || For Equilbira Pools I remove EQB rewards

*Offchain deal with Stader || PTs Pendle have EL exposure

Monthly Burnrate \$270,000

Monthly Runway without PNK 112

Annual Runway without PNK

